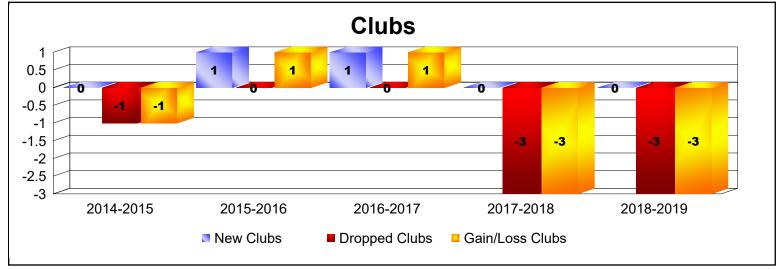
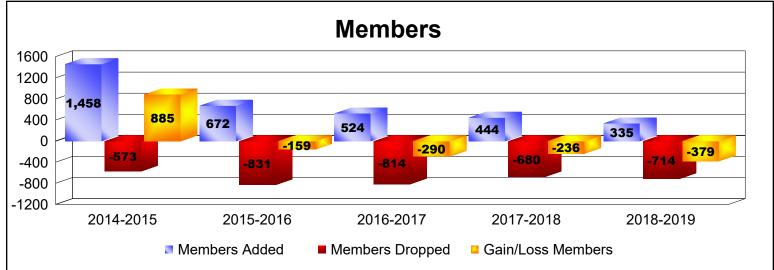
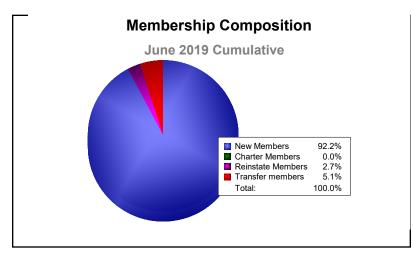
District 334 A

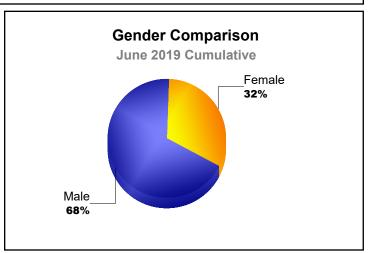
As of June 2019 Cumulative

Year	New Clubs	Dropped Clubs	Gain/ Loss Clubs	New Members	Charter Members	Reinstate Members	Transfer Members	Total Member Added	Total Members Dropped	Gain/ Loss Members
2014-2015	0	-1	-1	1451	0	4	3	1458	-573	885
2015-2016	1	0	1	619	27	11	15	672	-831	-159
2016-2017	1	0	1	480	24	10	10	524	-814	-290
2017-2018	0	-3	-3	426	0	10	8	444	-680	-236
2018-2019	0	-3	-3	309	0	9	17	335	-714	-379
Average	0	-1	-1	657	10	9	11	687	-722	-36









MBR0065 Page 1 of 1 10/23/2019 1:29:18PM